
Key facts guide



Mepilex[®] Border Sacrum Mepilex[®] Border Heel Shaped for success



A common problem

Healthcare professionals agree that pressure injuries are a 'never-event.' Yet they continue to burden healthcare systems around the world, with dire consequences for patients and hospitals alike.

- Pressure injuries are one of the most common hospital acquired conditions¹ affecting up to 23 per cent of hospital patients².
- Today we face approximately **58 million pressure injuries**³ complications from which result in the deaths of 60,000 people every year in the US alone⁴.
- Individuals with pressure injuries have a 4.5x greater risk of death than persons with the same risk factors but without pressure injuries⁵.
- Pressure injuries lead to longer hospital stays:
 7 days compared to 3 days⁶
- **Treating pressure injuries can cost up to:** 3.6 x more than prevention⁷

Pressure injuries are painful and embarrassing for patients, affecting their independence and quality of life⁸



Nurses are committed to making the right dressing choices for their patients but this can be a struggle

Pressure injuries are at the front of mind for nurses, who want to do what is best for their patients and are looking for new and improved ways to provide that care, setting them on the path to healing. As pressure injuries can develop in deep tissue, nurses may not be able to spot them in the early stages just by looking at the surface of the skin⁹. The sacral and heel areas are the two most common places where pressure injuries occur and require active monitoring and management^{10,11}, **so timely and effective treatment, along with prevention where appropriate, are both vital to successful care strategies.**

Now with one proven solution

From proven prevention to effective treatment

Mölnlycke is a global market leader in providing solutions for pressure injury management and the Mepilex[®] Border Sacrum and Mepilex[®] Border Heel dressings are used by nurses worldwide, designed for treatment and optimised to prevent pressure injuries.

Same dressing for both treatment and prevention



Mepilex[®] Border Sacrum



Mepilex[®] Border Heel

For nurses, Mepilex[®] Border Sacrum and Mepilex[®] Border Heel offer a **simple, effective and gentle** way to manage pressure injuries.

Shaped for success

Unlike other dressings, the proprietary Mepilex[®] Border Sacrum and Mepilex[®] Border Heel are the only dressings with Deep Defense[®] technology, providing an optimal balance of strength and flexibility¹². This not only allows the dressing to provide optimal protection against shear in combination with other extrinsic factors, but also maintain its protective properties even with the absorption of sweat^{13,14}.

Easy to use

Thicker borders and handling tabs to facilitate easier application, inspection and removal.

Anatomically shaped

Dressing shapes optimized for enhanced coverage of high risk areas.



Designed for treatment

Trusted clinical experience

Through clinical experience we know what wound dressings need to do – absorb, retain, protect and last – so the body can start it's healing faster.

Smart Exudate Management

The multilayer construction of Mepilex® Border provides a balance of exudate absorption, retention and moisture vapour loss¹⁵.

90.6%

of suspected Deep Tissue Injuries were prevented from deterioration¹⁶. All injuries that experienced complete healing in a US study had the Mepilex[®] Border dressings as a primary therapy.

Mepilex[®] Border is associated with **less painful dressing changes** than some other adhesive foam dressings¹⁷.

The dressing's 5-layer construction is unique with each layer supporting and protecting your patients not only from pain, through our Safetac[®] technology¹⁷, but also supporting patient comfort via superior conformability¹⁸ and exudate management¹⁵.



Treatment of pressure injuries

Mepilex[®] Border Sacrum dressings can help protect an existing sacral wound and surrounding tissues from extrinsic forces during the healing process¹⁹. Mepilex[®] Border Sacrum can have a greater effect on reducing high stresses in soft tissue over the coccyx surrounding an existing wound than dressings that were completely stiff or completely flexible in both directions.

Absorption and redistribution of forces

Dressing layers interact to reduce pressure and shear being transferred to soft tissues beneath¹².







Optimised to prevent

Proven for pressure injury prevention

Mepilex[®] Border dressings have more, high level evidence demonstrating their effectiveness in preventing pressure injuries than the competitor multi-layer foam dressings combined^{*20}.

usd 77 reduction in per-patient treatment costs²¹ 88% relative reduction in sacral pressure

injuries²²

USD 200-600,000

potential annual savings in an average academic medical centre²¹

*Competitor dressings include Allevyn[®] Life, Aquacel[®] Foam, Optifoam[®] Gentle and Biatain[®] Silicone.

Proprietary Deep Defense[®] technology – Strength and flexibility, in perfect balance

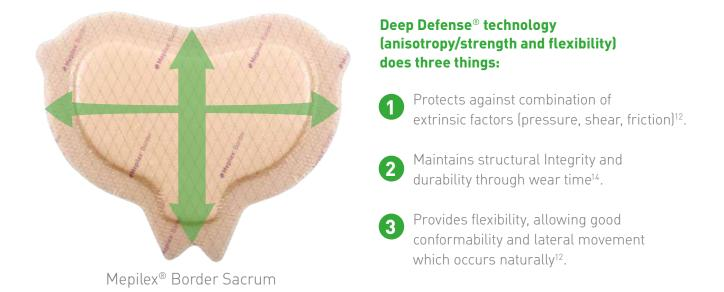
Strength and flexibility are equally important properties in a dressing for pressure injury prevention. But they are also opposites, how can one dressing offer both? The key is our proprietary Deep Defense[®] technology.

Every dressing needs to be comfortable. That means having the flexibility to conform to the patient's body, allowing natural movement of the tissues. But unless the dressing is also strong in the right places, it will not effectively protect against extrinsic factors such as pressure, shear and friction¹². Only our proprietary Deep Defense[®] technology balances vertical strength in the patient sliding direction, and flexibility in the lateral direction – a combination that has been scientifically shown to better protect patient tissues from deformation, one of the key causes of pressure injuries⁸.

e Mepilex Bord

Mepilex[®] Border – Strong **and** flexible

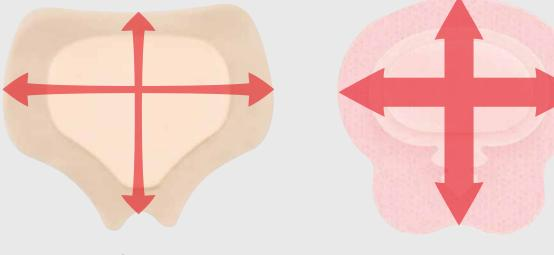
Mepilex[®] Border Sacrum and Mepilex[®] Border Heel combine vertical strength with horizontal flexibility. The scientific term for this is 'anisotropy'. This proprietary construction makes Mepilex[®] Border very effective at protecting against shear in combination with other extrinsic factors responsible for pressure injuries¹².



Other dressings

Other 5-layer foam dressings have a very different construction. Some are just stiff in all directions, and some are flexible in all directions.

The scientific term for this is 'isotropy'. Latest scientific research has shown that none of these dressings are able to protect soft tissues as well as Mepilex[®] Border^{12,23}.



Aquacel[®] Pro Sacrum

Allevyn® Life Sacrum

Scientific evidence

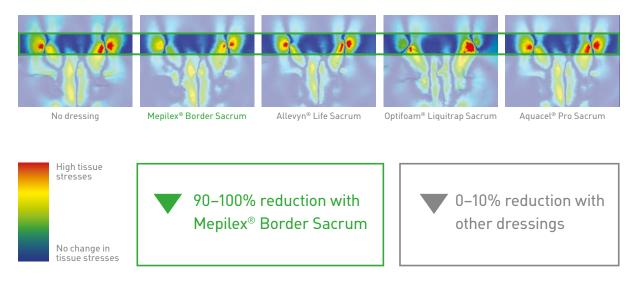
Finite Element modeling (FEM): A clinically relevant method to measure protective properties of prevention foam dressings.

FEM is a well-established, advanced computer simulation programme, used in the medical devices industry to study affects of multiple external forces on human tissues e.g. orthopaedics, cardiovascular fields.

Research has shown tissue deformation to be one of the primary causes of pressure injuries. As this science has developed, new literature has been published supporting the use of FEM as a more clinically meaningful assessment of how a combination of extrinsic factors such as pressure, shear and friction can affect tissue deformations¹².

FEM studies have shown Mepilex[®] Border reduces stresses at the soft tissue level more than competitor dressings, when the patient is subjected to a combination of extrinsic factors mimicking real-world situations^{12, 23}.

FEM model of the impact of compression and shear in the muscles at the end of day 123



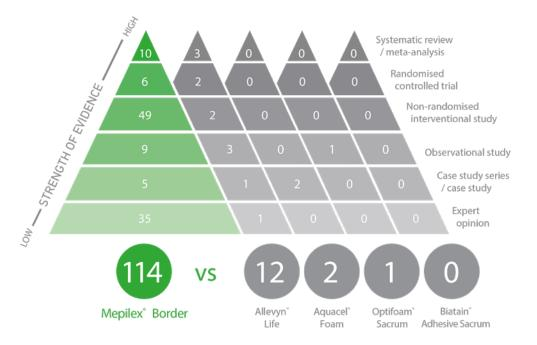


Clinical evidence

Mepilex[®] Border has over 100 evidence pieces²⁰ including multiple randomised controlled trials demonstrating the isolated effect of dressings in preventing pressure injuries in different settings^{22, 25-28}.

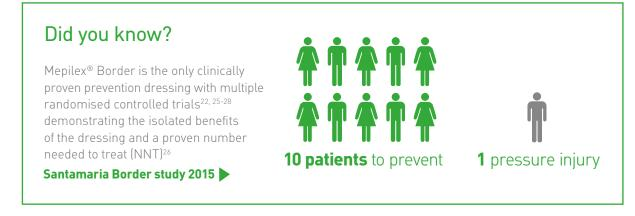
Pressure injury prevention – sacrum and heel dressings

Mepilex[®] Border dressings have more, high level evidence demonstrating their effectiveness in preventing pressure injuries than the competitor multi-layer foam dressings combined²⁰.



Multiple RCTs^{22, 25-28} demonstrate the isolated effect of Mepilex[®] Border dressings in reducing the incidence of pressure injuries, including:

- Kalowes et al RCT²² **88% relative reduction** in sacral pressure injuries
 - HAPU rates decreased from 3.8% to 0.5%
 - Statistically significant results at p=0.001
- Hahnel et al RCT²⁸ **74% relative reduction** in sacral and heel pressure injuries, category 2 or worse
- HAPU rates decreased from 10.5% to 2.8%
- Statistically significant results at p=0.001
- 0 heel pressure injuries observed in intervention group



Economic evidence

Demonstrating significant economic impact in a cohort of over 1 million patients²¹

In a study by William Padula, Johns Hopkins Bloomberg School of Public Health (Baltimore, MD, USA)²¹, examining reportable hospital acquired pressure injury outcomes in 38 academic medical centres (AMCs) over a 6-year period, involving a cohort of 1.03 million high-risk patients, use of Mepilex[®] Border saw a reduction of 4 reportable pressure injuries per year in an average AMC. **The results shows:**



4 patients saved per year

from serious pressure injuries per facility. Average reduction was one reportable pressure injury per quarter

Possibly USD 200,000-600,000 saved per year

in treatment expense per hospital, in addition to avoiding reimbursement penalties for reportable pressure injuries





What nurses say about our user features



Sacral dressings

Overall impression

of nurses comparing commonly used foam dressings. Charts show % 'very good' scores¹⁸ for each dressing.

Ease of use

Heel dressings



Overall impression

of nurses comparing commonly used foam dressings. Charts show % 'very good' scores¹⁸ for each dressing.



Mepilex[®] Border Heel

Allevyn® Life Heel

References:

1. Gardiner, J.C., Reed, P.L., Bonner, J.D., Haggerty, D.K., Hale, D.G. Incidence of hospital-acquired pressure ulcers – a population-based cohort study. International Wound Journal 2016;13(5): Need, F.L., Bolmer, J.D., Haggery, D.N., Hale, D.S., Induence on hospital acquired pressure dicers – a population based control study. International work of the control of th wounds: a major and snowballing threat to public health and the economy. Wound Repair and Regeneration 2009;17(6):763-771. 5. Kirman, C.N., Gelbel, J. Pressure injuries (pressure ulcers] and wound care clinical presentation. Medscape 2020 March 26. Available at: https://emedicine.medscape.com/article/190115-clinical [accessed 19 October 2020]. 6. Worsley, P.R., Smith, G., Schoonhoven, L., Bader, D.L. Characteristics of patients who are admitted with or acquire pressure ulcers In a district general hospital; a 3 year retrospective analysis. Nursing Open 2016 February; 152-158. doi: 10.1002/nop2.50. 7. Santamaria, N., Liu, W., Gerdtz, M. et al. The cost-benefit of using soft silicone multilayered foam dressings to prevent sacral and heel pressure ulcers in trauma and critically ill patients: a within-trial analysis of the Border Trial. Int Wound J. 2015 Jun;12(3):344-50. doi: 10.1111/iwi;12160. Epub 2013 Oct 6. PMID: 24750780. 8. European Pressure Ulcer Advisory Panel, National Pressure Injury Advisory Panel and Pan Pacific Pressure Injury Alliance. Prevention and Treatment of Pressure Ulcers/Injuries: Clinical Practice Guideline. The International Guidelines. Haesler, E. [Ed.]. EPUAP/NPIAP/PPPIA: 2019. 9. World Union of Wound Healing Societies (WUWHS). Consensus Document: Role of dressings in pressure ulcer prevention. London, UK: Wounds International; 2016. 10. Moore, Z., Cowman, S. Pressure ulcer prevalence and prevention practices In care of the older person in the Republic of Ireland. Journal of Clinical Nursing 2012;21(3-4):362-371. 11. Leijon, S., Bergh, I., Terstappen, K. Pressure ulcer prevalence, use of preventive measures and mortality risk in an acute care population: a quality Improvement project. Journal of Wound Ostomy and Continence Nursing 2013;49(5):469-474. 12. Levy, A., Gefen, A. Assessment of the biomechanical effects of prophylactic sacral dressings on tissue loads: A computational modeling analysis. Ostomy Wound Management 2017;63(10):48-55. 13. Schwartz, D., Levy, A., Gefen, A., A Computer modelling study to assess the durability of prophylactic dressings subjected to moisture in biomechanical pressure injury prevention. Ostomy Wound Management 2018;64[7]:18-26. 14. Burton, J.N., Fredrickson, A.G., Capunay, C., Tanner, L., Oberg, C., Santamaria, N., Gefen, A., Call, E. Measuring tensile strength to better establish protective capacity of sacral prophylactic dressings over 7 days of laboratory aging. Advances in Skin and Wound Care 2019;32[7 Supplement]:S21-S29. 15. Mölnlycke Health Care. Fluid Handling Capacity. Data on File November 2020. 16. Sullivan, R. Use of a Soft Silicone Foam Dressing to Change the Trajectory of Destruction Associated with Suspected Deep Tissue Pressure Ulcers. MEDSURG Nursing, 2015 Jul-Aug;24(4):237-42. 17. White, R. A multinational survey of the assessment of pain when removing dressings Wounds UK 2008;4:14-22. 18. Davies, P. User evaluation of interface dressings for pressure ulcer prevention. Mölnlycke Health Care. Data on file April 2017. 19. Schwartz, D. Gefen, A The biomechanical protective effects of a treatment dressing on the soft tissues surrounding a non-offloaded sacral pressure ulcer. International Wound Journal. 2019 Jun;16(3):684-695, 20. Mölnlycke Healthcare report. Bordered foam dressings for pressure ulcer prevention: a review of the pre-clinical, clinical and economic evidence. Data on file. April 2020. 21. Padula, W.V. Effectiveness and value of prophylactic 5-layer foam sacral dressings to prevent hospital-acquired pressure Injuries in acute care hospitals: An observational cohort study. Journal of Wound, Ostomy, and Continence Nursing 2017 44(5):413-419. 22. Kalowes, P., Messina, V., Li, M. Five-layered soft silicone foam dressing to prevent pressure ulcers in the intensive care unit. American Journal of Critical Care 2016;25(6):108-119. 23. Mölnlycke Health Care. Finite Element Analysis studying the effect of different prevention dressings on protecting soft tissues from high stresses and deformation. Data on file. November 2019. 24. Gefen, A., Kottner, J., Santamaria, N. Clinical and biomechanical perspectives on pressure injury prevention research: The case of prophylactic dressings. Clinical. 25. Santamaria, N., Gerdtz, M., Kapp, S., Wilson, L., Gefen, A. A randomised controlled trial of the clinical effectiveness of multi-layer silicone foam dressings for the prevention of pressure injuries in high-risk aged care residents: The Border III Trial. International Wound Journal 2018 DOI: 10.1111/iwj.12891. 26. Santamaria, N., Gerdtz, M., Sage, S., McCann, J., Freeman, A., Vassiliou, T., De Vincentis, S., Ng, A.W., Manias, E., Liu, W., Knott, J. A randomised controlled trial of the effectiveness of soft silicone multi-layered foam dressings in the prevention of sacral and heel pressure ulcers in trauma and critically ill patients: the border trial. International Wound Journal 2015;12[3]:302-308 27. Aloweni, F., Lim, M.L., Chua, T.L., Tan, S.B., Lian, S.B., Ang, S.Y. A randomised controlled trial to evaluate the incremental effectiveness of a prophylactic dressing and fatty acids oil in the prevention of pressure injuries. Wound Practice and Research 2017;25(1):24-34 28. Hahnel, E., El Genedy, M., Tomova-Simitchieva, T., Hauss, A., Stroux, A., Lechner, A., Richter, C., Akdeniz, M., Blume-Peytavi, U., Löber, N., Kottner, J. The effectiveness of two silicone dressings for sacral and heel pressure ulce evention in high risk intensive care unit patients compared to no dressings: a randomized controlled parallel-group trial. British Journal of Dermatology 2019 doi: 10.1111/bjd.18621. [Epub ahead of print]

Allevyn[®] Life is a mark owned by Smith & Nephew Aquacel[®] is a mark owned by ConvaTec Biatain[®] is a mark owned by OneMed Optifoam[®] is a mark owned by Medine

Find out more at www.molnlycke.com

Mölnlycke Health Care AB, Box 13080, Gamlestadsvägen 3C, SE-402 52 Göteborg, Sweden. Phone +46 31 722 30 00. The Mölnlycke, Mepilex, Deep Defence technology and Safetac trademarks, names and logotypes are registered globally to one or more of the Mölnlycke Health Care group of companies. © 2020 Mölnlycke Health Care AB. All rights reserved. HOIM02262

